

HELP YOUR
CHILD REVISE
EVENING

December 2024

OVERVIEW OF THE SESSION

- 1 WELCOME & INTRODUCTIONS
 - 2 REVISION ACTIVITY
- 3 RESEARCH BEHIND REVISION
- 4 RECOMMENDED REVISION TECHNIQUES
 - 5 EXAM STRESS AND WELLBEING TIPS
 - 6 QUESTIONS

1 - WELCOME & INTRODUCTIONS

On your tables

- Revision Tips Handout
- Exam Stress Support
- Knowledge organizer
- A4 paper and pens
- Exam Timetable

(these will be given out at the end of the session)

WHY ARE WE RUNNING THIS SESSION?

"Parental support is 8 times more important in determining a child's academic success than social class. The Campaign for Learning found that parental involvement in a child's education can mean the difference between grades. You do not have to be an expert in any of your child's subjects to make a real difference."

(Times Educational Supplement)

S

Activity – How well can you revise?

- 1 You are going to revise "Types of Number & Sequences" and "Non-Calculator Methods" using the Knowledge Organiser
- 2 Use any of the materials on the tables to revise
- 3 You have 5 minutes
- 4 Mini-quiz

Activity - Mini-quiz?

Q1 – List the first ten prime numbers
$$\frac{2}{3}$$
, $\frac{3}{5}$, $\frac{7}{7}$, $\frac{13}{10}$, $\frac{13}{10}$

Q2 – What is the reciprocal of
$$\frac{2}{11}$$
 \times $\frac{11}{2} = \frac{22}{22} = \frac{19}{22}$ (1 mark)

$$Q3 - Express$$
 30 as a product of its prime factors (2 marks)

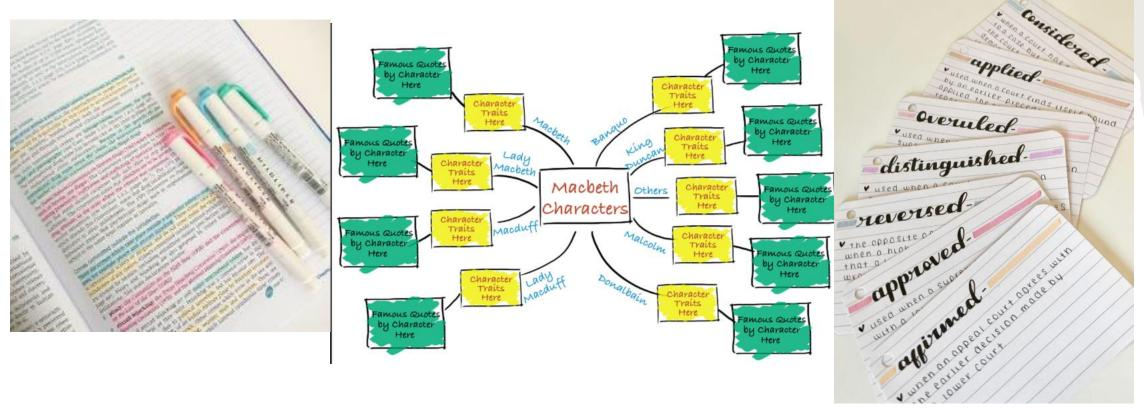
$$Q4$$
 – **Complete the sentence** - The order of addition does not change the result, because addition is ______ (1 mark)

The result is 0.18 (2 marks)

Write down the error interval for x.

3

WHAT STRATEGIES DO WE SEE STUDENTS USING?



Research suggests that some commonly used revision techniques have little impact

(Supporting Learning Through Effective Revision Techniques 2019)

WHAT DOES THE EVIDENCE SAY?

Wadsworth & Hibble (2023) Improving Revision Efficacy

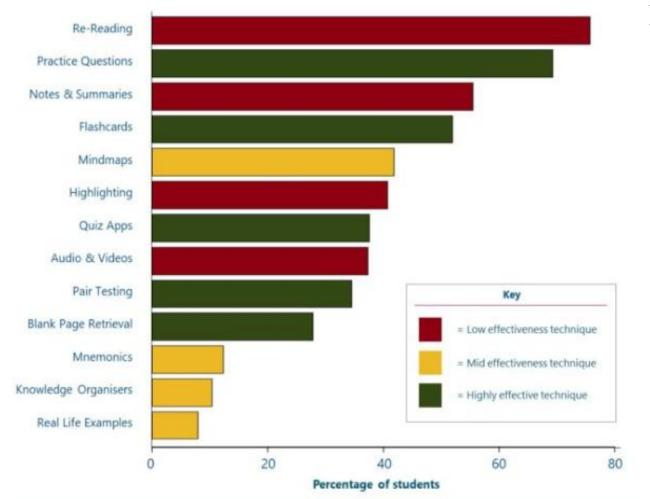
- Ran a "revision census" in 2020, 2022 and 2023 assessing the revision habits of 33435 students across 56 schools in England
- Students completed a survey assessing the use of revision techniques and attitudes to studying
- The survey results were compared to their predicted and actual grades

POSTER-Improving-Revision-Efficacy-BERA-conference-2023-scaled.jpg (1811×2560)

3

WHICH STRATEGIES ARE MOST EFFECTIVE?

"Memory is the residue of thought...we remember what we think about"



D.Willingham (2009)

• Flash cards are most effective when students test with them.



While many focus on the all-important "testing" aspect, some get stuck on "making" or "reading"

When revising with flashcards, do you spend the most time...

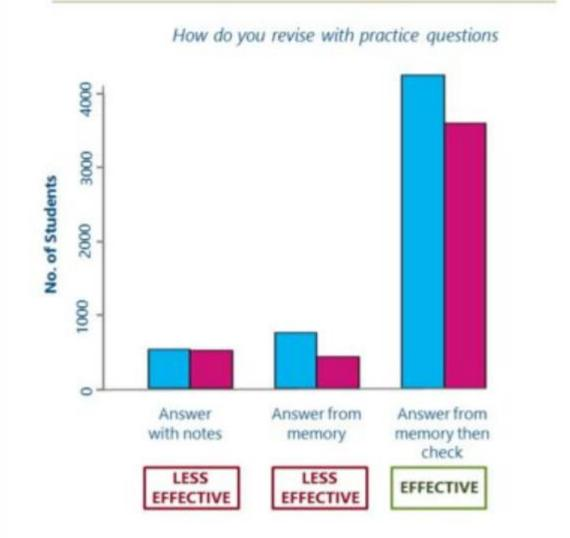


 Practice questions are most effective when students can check their answers

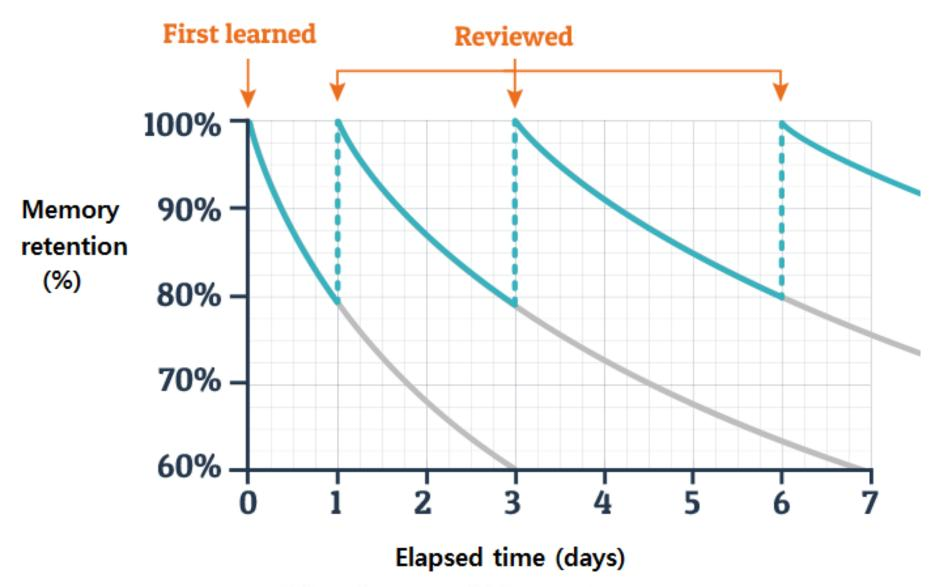
AQA D	
Preser write county in 2000 capitals. Contra number Summer Forecame(s) Curditate agrature	Contribute number
GCSE ENGLISH LANGUA (8700) Paper 1 Explorations in creati	
Time allowed: 1 hour 45 mins	des.
Materials for the poper you must have	
For the pager you must have: Source A - printed within the quest Instructions Answer all questions. Use tales in a relate fuel point page. Fill in the boses to this page. You must answer the questions in the Do not write cupture the loss assume Child in such countries. On all must relate in this boson. One You must refer to the recent booke	tion paper. Ne spaces provided, I each page or on facet pages. A fiftings and york you do not work to be marked.
For the pager you must have: Source A printed within the quest Instructions A Answer all questions. Use tisset was or black tell-point per Fill in the bisers on this page. This must answer the questions on to be answer. Die all regish work in the book. One You must refer to the reset books. You must refer to the reset books. You must nefer to the reset books. The make for questions are shown The make for questions are shown The make of the pager in The make of the pager in The make of the pager in There are 40 marks for Exection A.	tion paper. The spaces provided. I each page or on blank pages. A through any work you do not want to be marked. provided. So and 40 marks for Section 8. ood Cinglish and class procentration in your answers. of your readings in Section 6.

Revision with practice questions is generally implemented well

With most students attempting questions from memory first, then checking their answers



"This should be obvious to students once it's pointed out to them—but just as students tend to overestimate how complete their learning is, they also tend to underestimate their own forgetting." (Koriat et al, 2004)



The Curve of Forgetting

3

HOW CAN PARENTS/CARERS SUPPORT?

- Retrieval practice is the most effective strategy check students are testing themselves before recapping missed learning
- 'Little and often' is a better strategy than cramming use arbor to check tasks set by teachers
- Remind students mistakes are to be expected and a good indicator they are pushing themselves
- **Highlight the risk of unconscious procrastination** we all adopt sophisticated avoidance strategies at times!

	Close Reading	Summarise	Self-Quiz	Map It Out	Independent Quiz
Step 1	Choose a specific topic from your Knowledge Organiser that you want to revise. Read all of the information on the key topic.	Use the information in your knowledge organiser to make your own set of flash cards on a key topic. Limit yourself to 3-5 pieces of information per card.	Create your own quiz or use Educake/GCSE Pod/Seneca to test your knowledge on a key topic.	Choose a topic and create a mind map of 5-10 key pieces of information that you need to know.	Ask a friend or someone at home to use your knowledge organiser and flash cards to test you on key topics.
Step 2	Cover the page and write down everything that you can remember. For example, write down key words that you need to know and definitions.	Choose subjects/topics which you feel less confident in. Use colour and images to help you to remember key information.	Cover your knowledge organiser and answer the questions, using full working out/sentences.	Push yourself further by identifying links between key pieces of information in your mind map.	They can test you by asking you questions from different sections of your knowledge organiser, or they can focus on one topic.
Step 3	Check what you have written down and correct any mistakes- this is how you learn!	Check what you have written down and correct any mistakes- this is how you learn!	Check your score or mark your quiz yourself to see how you got on. Remember, you are aiming to improve your knowledge each time.	Use your knowledge organiser to self-check your mind map and make any corrections that you need to.	Write down your answers, then check your knowledge organiser to see how you did!

Close Reading Choose a specific topic from your Knowledge Organiser that Step 1 you want to revise. Read all of the information on the key topic. Cover the page and write down everything that you can Step 2 remember. For example, write down key words that you need to know and definitions. Check what you have written down and correct any Step 3 mistakes- this is how you learn!

Summarise

Use the information in your knowledge organiser to make your own set of flash cards on a key topic. Limit yourself to 3–5 pieces of information per card.

Choose subjects/topics which you feel less confident in.

Use colour and images to help you to remember key information.

Check what you have written down and correct any mistakes- this is how you learn!

Step 3

	Self-Quiz
Step 1	Create your own quiz or use Educake/GCSE Pod/Seneca to test your knowledge on a key topic.
Step 2	Cover your knowledge organiser and answer the questions, using full working out/sentences.
Step 3	Check your score or mark your quiz yourself to see how you got on. Remember, you are aiming to improve your knowledge each time.

	Map It Out
Step 1	Choose a topic and create a mind map of 5–10 key pieces of information that you need to know.
Step 2	Push yourself further by identifying links between key pieces of information in your mind map.
Step 3	Use your knowledge organiser to self-check your mind map and make any corrections that you need to.

	Independent Quiz
Step 1	Ask a friend or someone at home to use your knowledge organiser and flash cards to test you on key topics.
	<u> </u>
Step 2	They can test you by asking you questions from different sections of your knowledge organiser, or they can focus on one topic.
Step 3	Write down your answers, then check your knowledge organiser to see how you did!

MR WALKERS PREP

FOR HIS "GCSES" 2024



Mock series 1

Montane Howgills Trail race Sunday 28th April 26 miles 1450 metres of ascent



Mock series 2

North Wales 14 Peaks
Saturday 22nd June
32 miles
3900 metres of ascent



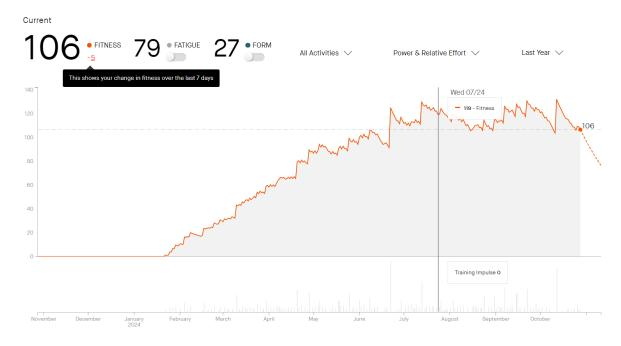
GCSE exam

Lakes in a Day
Saturday 12th October
50 miles
3700 metres of ascent



PREPARING FOR MOCKS





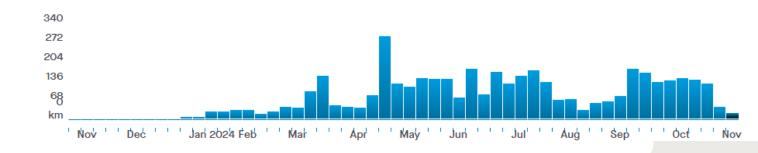
2024 ▼	
Activities	178
Distance	2,071.6 km
Elev Gain	11,403 m
Time	111h 18m

Activities for 28 Oct 2024 - 3 Nov 2024

23 Oct 2023 - 28 Oct 2024 🔻

21.7 km | 1h 14m | 80 m

TrainingPeaks - Plan your training, track your workouts and measure your progress



MR WALKERS GCSES 2025

The Bob Graham Round

- 42 mountains
- Height gain; 8200 metres
- Distance; 62 miles
- Time allowed; 24 hours

Completed; 2000 ish people



EXAM STRESS AND WELLBEING TIPS



WHAT CAN HAPPEN TO YOUNG PEOPLE'S BODIES AND MINDS WHEN THEY TAKE EXAMS?



The Fight, Flight or Freeze Response

Anxiety is a normal emotion that everyone feels at some point in their life. This is because of something in our brains called the Fight, Flight or Freeze response.


Humans developed this response as cave men because it was a much more dangerous time to live back then (think running away from saber tooth tigers and hunting for food).

The Fight, Flight or Freeze response meant that cave men's bodies went into survival mode whenever their brains sensed danger. This meant their heart rate and blood pressure would increase so they had a better chance of running away (flight), fighting the danger (fight) or hiding (freeze).

We all react in different ways when we feel anxious and our Fight, Flight or Freeze response kicks in, but it's important to remember that it is normal!

It is completely normal to feel anxious or stressed about taking exams. It can be helpful to be normalise these feelings, whilst acknowledging how hard they can be.

The body sometimes experiences stress or anxiety physically, as our body is preparing to fight the situation, like a caveman would a sabre-tooth tiger! This is also a normal reaction.



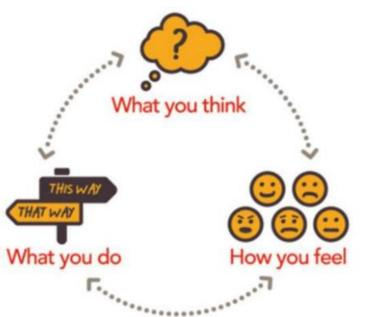
WHAT CAN WE DO ABOUT STRESS?



Your perceived Stress results from a perceived inability to cope with a situation.



No matter what our thoughts and feelings are, we have some power over the situation, as we can choose to DO things which help us feel better and more prepared. The five ways to wellbeing encourage taking a balanced approach, to maintain self-care.



FIVE WAYS TO WELLBEING











WHAT CAN I DO TO HELP MY CHILD?

- Help them work out which revision style works best for them.
- Encourage them to create a revision timetable or plan.
- Practise active listening and normalise/validate their feelings. Try your best to be flexible and go easy on them- being this age can be a hard time for many young people's mental health.
- Encourage regular breaks.
- Encourage your child to eat and drink well, sleep well, be active, and do a balance of activities, including socialising.
- Reassure them that you are and will be proud of them no matter what.
- Plan something fun to look forward to.
- Help them identify ways to relax and calm themselves in and outside of the exams e.g. meditation, mindfulness, hobbies.
- Encourage them to speak to a trusted staff member at school or attend Miss Robinson's lunchtime wellbeing drop-in.











WHERE CAN I FIND MORE HELP AND ADVICE?

- How to help your child manage exam stress
 YoungMinds (also have a live chat and helpline
 for parents/carers)
- Exam stress for 11–18-year-olds
 Mind

 Exam Stress – Family Lives (also have a live chat, email and helpline)

https://www.youngminds.org.uk/parent/blog/how-to-help-your-child-manage-exam-stress/

https://www.mind.org.uk/for-young-people/feelings-and-experiences/exam-stress/

https://www.familylives.org.uk/advice/teenagers/school-learning/exam-stress



YOUNGMINDS







S

Activity – re-test?

Q1 – List the first **ten prime numbers**

(2 marks)

Q2 – What is the reciprocal of $\frac{2}{11}$

(1 mark)

Q3 - Express 30 as a product of its prime factors

(2 marks)

Q4 – **Complete the sentence** - The order of addition does not change the result, because addition is (1 mark)

Q5 – Find the nth term of the sequence

(2 marks)

5, 11, 17, 23, ...

A number x is rounded to 2 decimal places.

The result is 0.18

Write down the error interval for x.

(2 marks)